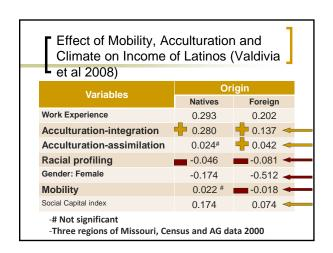


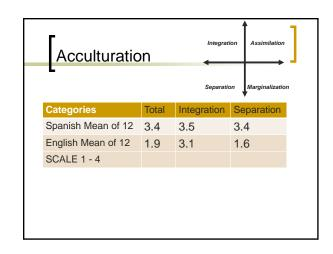
Findings from a quantitative analysis

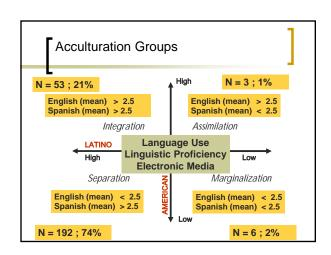





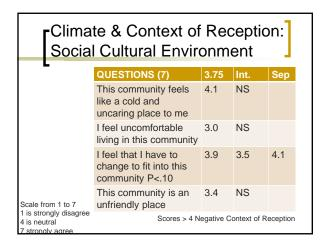
Wellbeing - qu	]		
Question Wellbeing Mean and Standard Error	4.9 (0.1)	Integration/ Assimilation	Marginaliz/ Separation
My life is close to my ideal	4.71 (0.1)	4.75 (.2)	4.69 (.1)
Conditions of my life are excellent	4.96 (.1)	5.04 (.2)	4.93 (.1)
Are satisfied with my life	5.59 (.1)	5.61 (.2)	5.58 (.1)
So far I have gotten the important things in my life **	4.97 (.1)	4.95 (.2)	5.03 (.1)
If I could live forever I would change almost nothing	4.26 (.1)	4.41 (.3)	4.24 (.2)
4	is strongly di is neutral is strongly ag	-	

Mobility Findings					
Categories	Total (mean)	Integration	Separation		
Age	36	34	37		
Education	8-9 <sup>th</sup> grade	68% HS diploma +	10% HS diploma +		
Years in Current Job	3.5	3.3	3.5		
Years in this Community & the previous one	6 / 4.8	6.7 / 4.9	5.7/ 4.7		
No. Months Unemployed last 12 months	4.8	5.1	4.5		
Currently Working %	64%	58%	66%		
Mean Monthly Salary \$	1,744	1,912	1,717		
Last Year Earnings \$	17,356	21,551	16,705		
Remittances\$ (yearly)	287	327	260		









Climate & Context of Racism & Discrimina		epti	on:	
QUESTIONS (8)	3.6	Int	Sep	
My appearance makes it hard to fit in the community	3.6	NS		
People in this community have stereotypes about my culture P<.1	4.4	3.9	4.6	
I have been treated rudely or unfairly because I am a newcomer	3.0	NS		
I have been discriminated against because I am a newcomer	3.0	NS		
People expect me to behave in a certain way because of my race and ethnicity	3.7	1 is st	from 1 to 7	
Scores> 4 Negative Context of Reception		4 is ne	eutral ngly agree	

